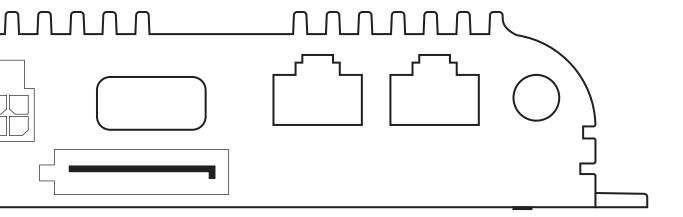


# COR Series Router

**IBR600B / IBR650B** 

Spec Sheet



cradlepoint.com



# INTRODUCTION

## WHAT'S IN THE BOX

- COR IBR600B/IBR650B Integrated Broadband Router w/ integrated mounting bracket
- External 3G/4G mobile broadband modem antennas (2) (SMA), finger tighten only
- External WiFi antennas (2) reverse SMA\*, 5 dBi gain, finger tighten only
- 12V/1.5A power supply w/ locking connector; GPIO/power cable available
- · Quick Start Guide, regulatory and warranty information
- \* IBR600B only

## **KEY FEATURES**

#### WAN

- Cat 4 LTE modem with auto-carrier selection (Verizon, AT&T, T-Mobile)
- Dual-modem capable with optional COR Extensibility Dock 4G LTE/DC-HSPA+
- WiFi as WAN\*
- Failover/Failback
- Load Balancing
- Advanced Modem Failure Check
- WAN Port Speed Control
- WAN/LAN Affinity
- IP Passthrough
- \* IBR600B only

## LAN

- VLAN 802.1Q
- DHCP Server, Client, Relay
- DNS and DNS Proxy
- DynDNS
- UPnP
- DMZ
- Multicast/Multicast Proxy
- QoS (DSCP and Priority Queuing)
- MAC Address Filtering

## WIFI\*

- 802.11 b/g/n
- Up to 64 connected devices
- Two SSIDs
- WPA2 Enterprise WiFi
- Hotspot/Captive Portal
- SSID-based Priority
- \* IBR600B only



## MANAGEMENT

- Cradlepoint Enterprise Cloud Manager¹
- Web UI, API, CLI
- Data Usage Alerts (router and per client)
- Advanced Troubleshooting (support)
- Device Alerts
- SNMP
- SMS control
- Auto APN Recovery

#### VPN AND ROUTING

- IPsec Tunnel up to five concurrent sessions
- L2TP²
- GRE Tunnel
- OSPF/BGP/RIP<sup>2</sup>
- Per-Interface Routing
- Routing Rules
- NAT-less Routing
- Virtual Server/Port Forwarding
- NEMO/DMNR<sup>2</sup>
- IPv6
- VRRP<sup>2</sup>
- STP²
- NHRP<sup>2</sup>
- VTI Tunnel support
- OpenVPN support
- CP Secure VPN compatible

## **SECURITY**

- RADIUS and TACACS+ support\*
- 802.1x authentication for Ethernet
- Zscaler integration<sup>2</sup>
- Certificate support
- ALGs
- MAC Address Filtering
- Advanced Security Mode (local user management only)
- Per-Client Web Filtering
- IP Filtering
- Content Filtering (basic)
- Website Filtering
- Zone-Based Object Firewall with host address (IP or FQDN), port, and MAC address
- \*-Native support for authentication. Authorization and accounting support through hotspot/captive portal services.
- 1 Enterprise Cloud Manager requires a subscription
- 2 Requires an Extended Enterprise License



# **SPECIFICATIONS**

#### WAN

- Integrated 4G LTE modem (with DC-HSPA+ failover)
- Dual-modem capable with optional COR Extensibility Dock
- One 10/100/1000 Ethernet port (WAN or LAN), one 10/100 (WAN or LAN)

LAN: One 10/100/1000 Ethernet port (WAN or LAN), one 10/100 Ethernet port (WAN or LAN)

#### PORTS:

- Power
- · 2-wire GPIO
- Two Ethernet LAN or WAN
- Two cellular antenna connectors (SMA)
- Two WiFi connectors\* (reverse SMA)
- Cradlepoint COR Extensibility Dock Port/custom cable Port (15-pin) with 4 GPIOs, power input, ignition sensing and
  5 V out

#### TEMPERATURE:

- -20 °C to 60 °C (-4 °F to 140 °F) operating
- -30 °C to 70 °C (-22 °F to 158 °F) storage

#### **HUMIDITY** (non-condensing):

- 5% to 95% operating
- 5% to 95% storage

#### POWER:

- IBR600B
  - Idle: 0.17 A @ 12 V
  - Typical: 0.45 A @ 12 V
  - Max: 1.2 A @ 12 V

#### IBR650B

- · Idle: 0.13 A @ 12 V
- Typical: 0.25 A @ 12 V
- max: 1.0 A @ 12 V
- DC input steady state voltage range: 9–33 VDC
- Recommended inline fuse for vehicle installations: 1.5 A fast-blow

**SIZE**:  $4.6 \times 4.1 \times 1.1$  in (117 × 104 × 27.3 mm)

**WEIGHT**: 10.1 oz. (285 g)

## **CERTIFICATIONS:**

- FCC
- WiFi Alliance\*
- Safety: UL/CUL, CB Scheme, EN60950-1
- Shock/Vibration/Humidity: compliant with MIL STD 810G and SAEJ1455
- Materials: WEEE, RoHS, RoHS-2, California Prop 65
- Vehicle: E-Mark, compliant with ISO 7637-2
- Telecom: PTCRB/CTIA
- Carrier certifications (see individual SKUs for additional certifications)
- \*-IBR600B only



GPS Protocols: TAIP and NMEA 0183 V3.0

NOTE: GPS requires COR Extensibility Dock with 2nd modem that supports GPS (MC400LP6, MC400LPE)

## **ACCESSORIES**

- COR Extensibility Dock (Part #: 170700-000)
- Indoor/Outdoor Panel Patch (Part #: 170669-000)
- Multi-Band Omni-Directional Antenna (Part #: 170668-000)
- Universal 3G/4G/LTE antenna w/ SMA connector (2dBi/3dBi) (Part # 170649-000)
- Directional Yagi (Log-Periodic) antenna for external (outside) mounting (Part # 170588-000)
- 12" Mag-mount antenna (Part # 170605-000)
- 4" Mini mag-mount antenna (Part # 170606-000)
- 9-wire power & GPIO cable (Part #170680-000)
- COR 2-meter power & GPIO cable (direct wire) (Part # 170585-000)
- COR vehicle power adapter (Part # 170635-000)
- COR wall power adapter (Part # 170584-001)

See the Cradlepoint **antenna accessories page** for more information about antennas. Also see the Antenna Ordering and Installation Guide, available as a PDF in the Resources section of antenna and router product pages.

## BUSINESS-GRADE MODEM SPECIFICATIONS

COR IBR600B/IBR650B models include an integrated 4G LTE/DC-HSPA+ modem.

#### COR IBR600B-LP4, COR IBR650B-LP4

- Technology: Category 4 LTE, DC-HSPA+
- Downlink Rates: LTE 150 Mbps, DC-HSPA+ 42.2 Mbps
- Uplink Rates: LTE 50 Mbps, DC-HSPA+ 5.76 Mbps
- Frequency Bands:
  - LTE: Band 2 (1900 MHz), Band 4 AWS (1700/2100 MHz), Band 5 (850 MHz), Band 13 (700 MHz), Band 17 (700 MHz)
  - DC-HSPA+/UMTS Rel. 9, Cat 24: Bands 5 and 2 (850/1900 MHz)
- Power: LTE 23 dBm ± 1, DC-HSPA+ 23 dBm ± 1
- Antennas: two SMA male (plug), finger tighten only (maximum torque spec is 7 kgf/cm²)
- Industry Standards & Certs: FCC, WiFi Alliance (IBR600B only), Verizon, AT&T, PTCRB, carrier Private Networks
- SIM: two 2FF slots (secured)

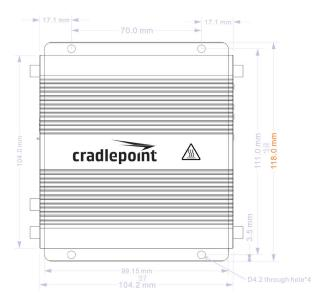
## SUPPORT AND WARRANTY

CradleCare Support available in the US and Canada with technical support, software upgrades, and advanced hardware exchange -1-, 3-, and 5-year options.

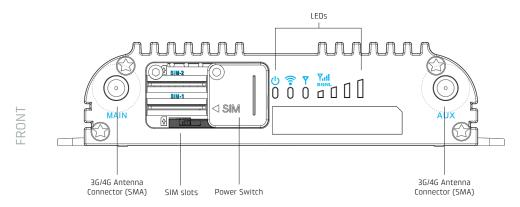
Three-year limited hardware warranty available world-wide on IBR600B/IBR650B series products when purchased from an approved Cradlepoint Partner or Distributor – extend warranty to 5 years.

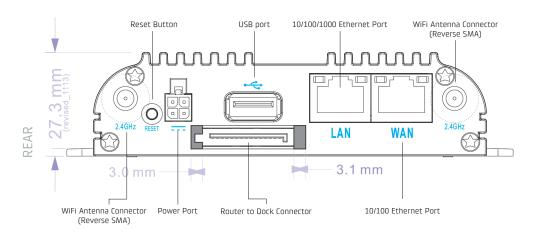


# **HARDWARE**



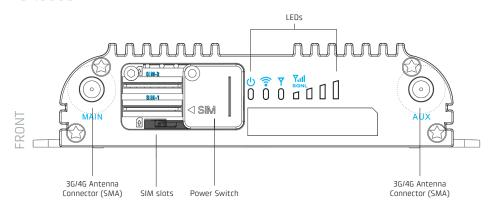
# IBR600B-LP4

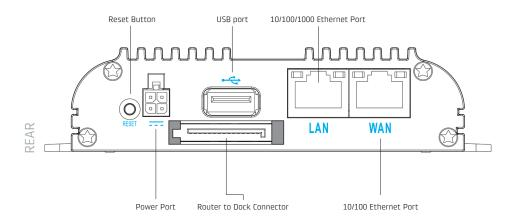






# IBR650B-LP4







## **LEDS**

- **POWER** The Cradlepoint IBR600B/IBR650B must be powered using an approved 9–33 VDC power source.
  - Green = Powered ON.
  - No Light = Not receiving power. Ensure SIM door is closed and/or check the power source connection.
  - Yellow = Attention. Open the administration pages and check the router status.



#### **WiFi BROADCAST** Indicates WiFi activity.

- Green = WiFi is on and operating normally.
- Yellow = Attention. Open the administration pages and check the router status.
- **TINTEGRATED MODEM** Indicates information about the integrated modem.
  - Green = Connected to integrated modem.
- **SIGNAL STRENGTH** Blue LED bars indicate the active modem's signal strength.
  - 4 Solid Bars = Strongest signal.
  - 1 Blinking Bar = Weakest signal. (A blinking bar indicates half of a bar.)

#### **ADDITIONAL LED INDICATIONS**

- Several different LEDs flash when the factory reset button is detected.
- Two of the modem LEDs blink red in unison for 10 seconds when there is an error during firmware upgrade.

